TEX-REX

America's Most Powerful Production Air Rifle



TECHNICAL SPECIFICATIONS:

ACTION: Single-shot, Sidelever

AIR TANK VOLUME: 500cc Carbon Fiber Tank BARREL: 34" Lothar Walther (863.6mm)

CALIBER: .510 cal

ENERGY OUTPUT: 1,100+ FPE

FINISH: Matte black anodized aluminum

GRIP: AR-15 compatible pistol grip

LENGTH: 54.25" overall

MAX FILL PRESSURE: 4,500 PSI (310 BAR)

RAILS: 11mm dovetail **SAFETY:** Automatic SIGHTS: Open or optical

SHOTS PER FILL: Varies based on Bias Port*

TRIGGER: 2-stage adjustable

VELOCITY: Varies (ex 1,250 FPS w/ 225 gr slug)

PRODUCT OVERVIEW:

The AirForce Tex-Rex is a powerhouse big bore air rifle, delivering over 1,100+ foot-pounds of energy with a 620-grain .510 slug. Built on the proven Texan platform, it features a cutting-edge Titanium high-flow valve for maximum performance and reliability.

IDEAL CUSTOMER:

- ♦ Big game Hunters
- ◆ Predator Hunters
- ◆Long-range Target Shooters

KEY SELLING FEATURES:

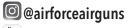
- ♦1,100 FPE+ with 620 gr slug with .040 Bias Screw
- ♦3 to 4 Shots at 730+ Ft Lbs with a 385-grain slug
- ♦Titanium Valve System
- ♦ Increased Tunability Different Power Setups using Bias Port System and Tuning Wheel
- ♦500cc Carbon Fiber Air Tank
- ♦34" .510 Caliber Lothar Walther Barrel
- ♦ New Forearm with M-LOK mounts
- ◆ Proven Texan Platform Reliable and Powerful



AIRFORCEAIRGUNS.COM

Follow Us on Social Media







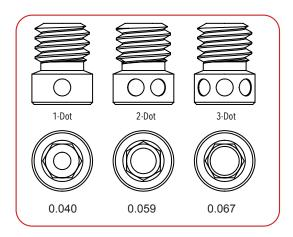
AIR IS THE FUTURE®

America's Most Powerful Production Air Rifle

Maximum-Tunability from AirForce

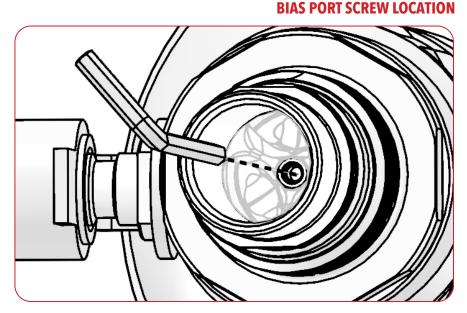
♦ WANT MORE SHOTS?

The Tex Rex® comes with three bias port screws, 0.040, 0.059, and the 0.067 screw which is preinstalled. By using the 0.067 or 0.059 bias port screw, shooters will get more balanced power with medium slugs. To get the most number of shots with lighter slugs, remove the screw altogether.



♦ WANT MAX POWER?

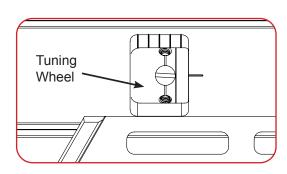
Use the 0.040 Bias Port Screw (smallest hole) for unmatched stopping power and range. This screw will use the most air per shot compared to the other screws.



Above: The included 2mm hex key fits into the valve pin to access the Bias Port Screw. Turn counterclockwise to loosen, or clockwise to tighten. Secure to 3 inchpounds of torque.

WANT EVEN MORE TUNABILITY?

Use the external tuning wheel on the Tex-Rex to balance your rifle's power for multiple shots. More information can be found in the user manual.



TEX-REX TUNING OVERVIEW CHART More Shots/Lowest Power/Lightest Slugs High Efficiency/Lighter Slugs More Power/Medium Slugs Less Shots/Max Power/Heavy Slugs 1200 **APPROX. POWER (FPE)** 1000 800 600 400 200-No Screw .067 .059 .040 3 - Dot 2 - Dot 1 - Dot